## Sorensen SGX Series

4-150 kW

## Programmable Precision High Power DC Power Supply

10-1000 V

5-6000 A

- High Power Density: Up to 15 kW in 3U, 30 kW in a 6U chassis
- Wide Voltage Range: 0-10V up to 0-1000V, from
- Fast Load Transient Response: Protection from undesired voltage excursions
- Low Ripple and Noise
- Intuitive Touch Screen Display
- Parallelable up to 150 kW
- Sequencing: Free system controller & speed up test
- Low audible noise: Temperature controlled variable speed fans



208 400 480







### **Next Generation DC Supply**

The Sorensen SGX Series represents the next generation of high power programmable DC power supplies. The SGX Series is designed for exceptional load transient response, low noise and the highest power density in the industry. With a full 15 kW available down to 20 V output in a 3U package the SGX leads the industry in power density. The power density is enhanced by a stylish front air intake allowing supplies to be stacked without any required clearance between units.

At the heart of the SGX series is a 5 kW power module. Depending on the output voltage, one to six modules can be configured in a single chassis to deliver 5 kW to 30 kW of power.

Combinations of these chassis can then be easily paralleled to achieve power levels up to 150 kW. Paralleled units operate like one single supply providing total system current.

### **Advanced Intelligent Control**

The SGX combines onboard intelligent controls with the outstanding power electronics common to all SG family supplies. These controls enable sophisticated sequencing, constant power mode and save/recall of instrument settings. Looping of sequences makes the SGX ideal for repetitive testing.

The SGX Series is operated from the intuitive, easy-to-use front panel touch screen display. Quickly access output programming parameters, measurements, sequencing, configuration and system settings from the touch screen interface. Functions and parameters can be directly selected from the touch screen or by using the encoder selector button. The control resolution is adjusted by a dynamic rate change algorithm that combines the benefits of precise control over small parameter changes with quick sweeps through the entire range.

Additionally, the instrument can be controlled via LXI Ethernet and RS232 standard control interfaces, as well as through the optional GPIB control interface.

#### **AMETEK**

**Programmable Power** 9250 Brown Deer Road San Diego, CA 92121-2267 USA



# **SGX Series : Product Specifications**

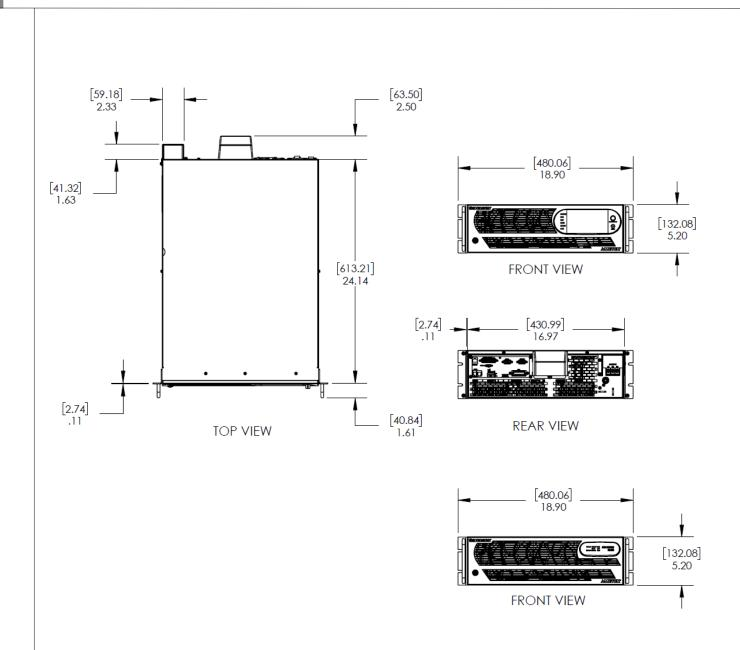
Inegree   Parallel Operation	rop 1V of rater. (Greater units may be tput current ict factory.  UNAC (opera DVAC (opera	ted voltage pr line drop is e paralleled fit set accuracy Output Float atingrange 18 atingrange 34 400Hz @ 208 V - 30V, 50V, 1 08/220 VAC is 80/480 VAC i, typical, on a nsec on all 3	eerline for allowed, both allowed,	10-20V models, 1.5V for 3C out output regulation spectaal current within the power all paralleled SG units will add a parall	ov models, 2% of raifications no longer supply single-unid 0.3% inaccuracy cation and does not mad "PF" modificational able with modivailable with modivailable with modivailable with modivailable phase; missingle phase; missing	ot carry CE, UL or CSA markings ) ion. dification "PF") dification "PF") dification "PF")	
DC cont	DVAC (opera DVAC (	Output Float atingrange 18 atingrange 38 atingrange 39 400Hz @ 200 V - 30V, 50V, 1 08/220 VAC i 80/480 VAC i 40/480 VAC i , typical, on a nsec on all 3	Voltage) 87-253 VA 42-440 VA 96-528 VA 8VAC, for 0 1000V and nput (40V nput	al paralleled SG units will ad AC) AC) AC) AC) AC) AC) AC) BC units is optional modified of the prior	cation and does n nal "PF" modificati ivailable with mod ivailable with modivailable with modivailable with modivailable with modivailable phase; miss	ot carry CE, UL or CSA markings ) ion. dification "PF") dification "PF") dification "PF")	
Nominal Voltage	OVAC(opera OVAC(opera OVAC(opera Hz , 400Hz ( icical for 10V pical for 20 pical for 38 pical for 44 ride-though , nodel 6.4 m ons ( with	atingrange 18 atingrange 34 atingrange 35 400Hz @ 200 V - 30V, 50V, 1 08/220 VAC i 80/480 VAC i 40/480 VAC i , typical, on a nsec on all 3	87-253 VA 42-440 VA 96-528 VA 8VAC, for 0 1000 V and nput (40 V, nput (40 V, nput (40 V, nput (40 V, phases )	AC) (C) (G) (G) (G) (G) (G) (G) (G) (G) (G) (G	nal "PF" modificati available with mod available with mod available with mod n single phase; miss	ion. dification "PF") dification "PF") dification "PF")	
Nominal Voltage   3 phase, 3 wire + ground   380/40   440/48	OVAC (opera OVAC (opera Ptz , 400Hz ( Dical for 10V Ppical for 20 Ppical for 38 Ppical for 44 Pide-though , nodel 6.4 m Ons ( with	atingrange 34 atingrange 39 400Hz @ 200 V - 30V, 50V, 1 08/220 VAC i 80/480 VAC i 40/480 VAC i , typical, on a nsec on all 3	42-440 VA 96-528 VA 8VAC, for 0 1000 V and nput (40 V, nput (40 V, nput (40 V, phases ) Vires use	AC) (C) (G) (G) (G) (G) (G) (G) (G) (G) (G) (G	nal "PF" modificati available with mod available with mod available with mod n single phase; miss	ion. dification "PF") dification "PF") dification "PF")	
3 phase, 3 wire + ground   380/40	OVAC (opera OVAC (opera Ptz , 400Hz ( Dical for 10V Ppical for 20 Ppical for 38 Ppical for 44 Pide-though , nodel 6.4 m Ons ( with	atingrange 34 atingrange 39 400Hz @ 200 V - 30V, 50V, 1 08/220 VAC i 80/480 VAC i 40/480 VAC i , typical, on a nsec on all 3	42-440 VA 96-528 VA 8VAC, for 0 1000 V and nput (40 V, nput (40 V, nput (40 V, phases ) Vires use	AC) (C) (G) (G) (G) (G) (G) (G) (G) (G) (G) (G	nal "PF" modificati available with mod available with mod available with mod n single phase; miss	ion. dification "PF") dification "PF") dification "PF")	
ProverFactor	ical for 10V pical for 20 pical for 38 pical for 44 ide-though nodel 6.4 m ons ( with	V - 30V, 50V, 1 08/220 VAC i 80/480 VAC i 40/480 VAC i , typical, on a nsec on all 3	1000V and nput (40V nput (40V nput (40V Ill three phases ) /ires use	other models with option 7, 60V - 800V models, 0.9 a 7, 60V - 800V models, 0.9 a 7, 60V - 800V models, 0.9 a ases, 3 cycle ride through or ed )	nal "PF" modificati available with mod available with mod available with mod n single phase; miss	ion. dification "PF") dification "PF") dification "PF")	
Protection (typical)	pical for 20 pical for 38 pical for 44 ride-though, nodel 6.4 m ons ( with ming	08/220 VAC ii 80/480 VAC ii 40/480 VAC ii , typical, on a nsec on all 3	nput (40V nput (40V nput (40V nput (40V Ill three pha phases ) Vires use	c, 60V - 800V models, 0.9 a c, 60V - 800V models, 0.9 a c, 60V - 800V models, 0.9 a asses, 3 cycle ride through or ed) Read-Back/Monitor	vailable with mod vailable with mod vailable with mod n single phase; miss	dification "PF") dification "PF") dification "PF")	
Remote Analog Interface   Voltage +/-0.25% of full scale   Current (40-1000V) 0.8% of scale   Current:+/-0.4% of full scale   Current:+/-0.4% of full scale   Current (40-1000V) 0.8% of full scale   Curren	ons ( with ming Re	nsec on all 3 th sense w	vires use	ed ) Read-Back/Monitor	ring	sing phase shutdown	
Programming & Read-back Specificate	ons ( with	th sense w	vires use	Read-Back/Monitor	1		
Program   Accuracy	ming Re		SGX, Volt	Read-Back/Monitor	1		
SGX (40-1000V) +/- 0.1% of voltage at full scale SGX (40-1000V) +/- 0.4% of current atfull scale SGX (40-1000V) +/- 0.4% of current atfull scale SGX (10-30V) 0.1% of set point +0.1% of voltage rating SGX (10-30V) 0.1% of set point +0.4% of current rating Voltage +/- 0.25% of full scale Current (40-1000V) 0.8% of find scale (10-30V) 1.0% of find scale (10-30V) 1.0% of full scale Current: +/- 0.4% of full scale Current: +/- 0.4% of full scale OVP +/- 1% of full scale	Re	esolution			1	-	
SGX (40-1000V) +/- 0.1% of voltage at full scale SGX (40-1000V) +/- 0.4% of current atfull scale SGX (40-1000V) +/- 0.4% of current atfull scale SGX (10-30V) 0.1% of set point +0.1% of voltage rating SGX (10-30V) 0.1% of set point +0.4% of current rating SGX (10-30V) 0.1% of set point +0.4% of current rating Current (40-1000V) 0.8% of full scale (10-30V) 1.0% of	SGX:						
Front Panel Display  Voltage at full scale SGX (40-1000V) +/- 0.4% of current atfull scale  SGX (10-30V) 0.1% of set poi +0.1% of voltage rating SGX (10-30V) 0.1% of set poi +0.4% of current rating  Voltage +/-0.25% of full scale Current (40-1000V) 0.8% of f scale , (10-30V) 1.0% of f scale  Remote Digital Interface  Voltage: +/-0.1% of full scale Current: +/-0.4% of full scale  Voltage: +/-0.4% of full scale	SGX						
SGX (10-30V) 0.1% of set point of voltage rating SGX (10-30V) 0.1% of set point of voltage rating SGX (10-30V) 0.1% of set point of voltage rating SGX (10-30V) 0.1% of set point of voltage +/-0.25% of full scale Current (40-1000V) 0.8% of full scale (10-30V) 1.0% of full scale Current: +/-0.1% of full scale Current: +/-0.4% of full scale OVP		SGX: 4.0 digits  SGX (10-		tage: +/- 0.1% of full scale rrent: +/- 0.4% of full scale	SGX: 4.0 digits	Knob control & Display read-back	
Remote Analog Interface				-30V) 0.1% of actual % voltage rating			
OVP +/- 1% of full scale	II NA		(40-1000V) +/-1.0% of full scale (10-30V) +/-0.5% of full scale		NA	25-pin D-sub connector (0~5 V or 0~10 V)	
	Voltage: +/- 0.1% of full scale, Current: +/- 0.4% of full scale +/- 0.002% of full scale		Voltage:+/-0.1% of full scale Current:+/-0.4% of full scale		+/-0.002% of full scale	RS-232C (Standard on SGX), Optional IEEE-488.2 and Optional LXI Compliant 10/100 base-T Ethernet (se Options)	
User I/O Disconnect & Polarity-revers	+/-0.002% of full scale +/-0.002% of					Programming range: 5-110% Configure from front panel, remote analog or via optional digital inputs	
	cy-reversal relay control ( Only available with Ethernet Option )  Digital 10-pin Molex type connect					Digital 10-pin Molex type connector	
Software IVI & CVI drivers available u	ider SUPPO	ORT at: www.	Programm	nablePower.com			
Physical		ls (10V-30\		3U Models (40\	/-1000V)	6U Models (60V-600V)	
Width 19.00 in (48.5				19.00 in (48.3 cm)		19.00 in (48.3 cm)	
Depth 28.09	28.09 in (71.35 cm)			26.4 in (67.1 cm)		27.18 in (69.04 cm)	
Height 5.25 in	25 in (13.3 cm)			5.25 in (13.3 cm)		10.5 in (26.7 cm)	
Weight (4kW, 10V (5kW, 20V (8kW, 10V (10kW, 20V (12kW, 10V		65 lbs (29 kg 65 lbs (29 kg 85 lbs (39 kg <85 lbs (39 kg <110 lbs (50 k	;) ;) ;) ;g)	(5kW) ≈ ≤60 lbs (27 kg) (10kW) ≈ ≤75 lbs (34 kg) (15kW) ≈ ≤90 lbs (41 kg)		(20kW)≈≤140 lbs (64 kg) (25kW)≈≤155 lbs (71 kg) (30kW)≈≤170 lbs (78 kg)	
Shipping Weight Contact							

Output						
Ripple & Noise (Voltage Mode, Typical)	See Output: Voltage & Current Ranges Chart below. Ripple and noise specified at full load, nominal AC input. Noise measured with 6 ft. cable, 1µF at load					
Output Rise Time (40-1000V)	≈< 100 ms 10-90% of full scale typical - full resistive load (Contact factory for model specific slew rates)					
Output Voltage Rise Time (10-30V)	Rise Time, ms, m	ax	Condition			
	10		Measured from 10% to 90% of the output voltage change-resistive load, typical			
	Fall Time, ms max			Condition		
Output Voltage Fall Time (10-30V)	No Load 100% CC Load		100% CR Load	Measured from 90% to 10% of the output voltage change		
	50	10	10	resistive load, typical		
Output Current Rise Time (10-30V)	Rise Time, ms ma	x	Condition			
output current hise time (10 30V)	20		Measured from 10% to 90% of the output current change - resistive load, typical			
Output Current Fall Time (10-30V)	Fall Time, ms max		Condition			
	10		Measured from 90% to 10% of the output current change - resistive load, typical			
Line Regulation (with sense wires used)	(±10% of nominal AC input, constant load) Voltage Mode:+/-0.01% of full scale (40-800V) Current Mode:+/-0.05% of full scale (40-800V) Voltage Mode and Current Mode: +/- 0.05% of full scale (10-30V)					
Load Regulation (with sense wires used)	(no load to full load, nominal AC input). Voltage Mode: +/- 0.02% of full scale (40-800V)  Current Mode: +/- 0.1% of full scale Voltage Mode: +/- 0.05% of full scale (10-30V)					
Load Transient Response	Recovers within 1ms to +/-0.75% of full-scale of steady-state output for a 50% to 100% or 100% to 50% load change					
Efficiency	87% typical at nominal line and max load					
Stability	±0.05% of set point after 30 minute warm-up and over 8 hours at fixed line, load and temperature, typical					
Temperature Coefficient	0.02%/ C of maximum output voltage rating for voltage set point, typical 0.03%/ C of maximum output current rating for current set point, typical					
Output Float Voltage	Negative terminal within +/- 300 V of chassis potential. (We recommend the use of optional isolated analog Interface.) Supplies in "series" have a system current limit of the lowest current supply in the system.					

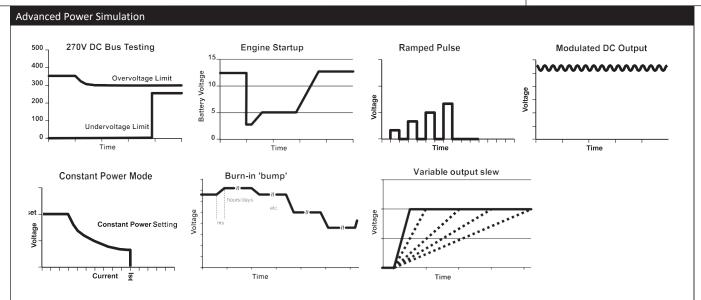
Output: voitage and current Rang		011			711		D: 1	0 N .
	3U			6U			Ripple & Noise	
Power	4/5 kW	8/10 kW	12/15 kW	16/20 kW	20/25 kW	24/30 kW	rms	р-р
Voltage			Cur	rent			(20 Hz-300 kHz)	(20 Hz-20 MHz)
10	400	800	1200	1600*	2000*	2400*	20 mV	50 mV
15	267	534	801	1068*	1335*	1602*	20 mV	50 mV
20	250	500	750	1000*	1250*	1500*	20 mV	60 mV
30	167	334	501	668*	835*	1002*	20 mV	60 mV
40	125	250	375	500*	625*	750*	20 mV	75 mV
50	100	200	300	400*	500*	600*	20 mV	75 mV
60	83	167	250	333	417	500	20 mV	75 mV
75	67	133	200	267	333	400	20 mV	100 mV
80	63	125	188	250	313	375	20 mV	100 mV
100	50	100	150	200	250	300	20 mV	100 mV
160	31	63	94	125	156	188	25 mV	150 mV
200	25	50	75	100	125	150	25 mV	175 mV
250	20	40	60	80	100	120	30 mV	200 mV
300	17	33	50	67	83	100	30 mV	200 mV
330	15	30	45	61	76	91	30 mV	200 mV
400	12	25	38	50	63	75	30 mV	300 mV
500	10	20	30	40	50	60	50mV	350 mV
600	8	17	25	33	42	50	60 mV	350 mV
800	6.2	12.5	18.7	25*	31.2*	37.5*	80 mV	500 mV
1000	5	10	15	20*	25*	30*	100 mV	650 mV

<sup>\*</sup> By way of paralleling 3U supplies

# SGX Series: Product Diagram



SGX Series 4-150 kW

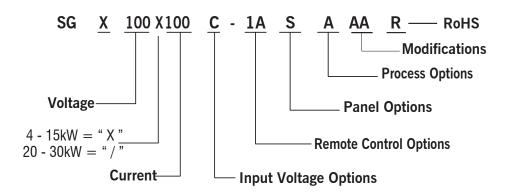


SGX model provides constant power mode allowing independent setting of the max voltage, current and power

SGX / SGI Comparison Chart		
Feature	SGX	SGI
Modular Design	•	•
Fast Load Transient	•	•
Parallelable	•	•
Analog & Digital Summing	•	•
Direct Front Panel V/I Control	•	•
Touch Screen	•	
Sequencing	•	•
Save/Recall Setups	•	•
System Power Readouts	•	•
Constant Power Mode	•	•
RS-232C	Standard	Standard
LXI Class C Ethernet	Standard	Optional
GPIB	Optional	Optional

Environmental	
OperatingTemperature	0 to 50°C
StorageTemperature	-25º C to 65º C
Humidity Range	Relative humidity up to 95% non-condensing, 0° C − 50° C
Altitude	Operating full power available up to 5,000 ft. (~1,500 m), derate 10% of full power for every 1,000 feet higher; non-operating to 40,000 ft. (~12,000 m)
Cooling	Front and side air inlet, rear exhaust. Temperature controlled, variable speed fans. Units may be stacked without spacing.
Regulatory	Certified to UL/CSA 61010 and IEC/EN 61010-1 by a NRTL, CE Compliant, Semi-F47 Compliant.  LVD Categories: Installation Category II: Pollution Degree 2; Class II Equipment: for Indoor Use Only, back panel not user accessible (see user manual for installation instructions)  EMC Directive, EN 61326:1998
Front Panel Dust Filter (Consult Factory)	30 PPI (Pores Per Inch) - must ensure adequate airflow and / or derate max. temperature. 3U unit only.

## **SGX Series**



(For units with greater than 3 digits, Voltage/Current is represented in numeric format, e.g., above "100" represents 100A. For units at 1000 and above, the voltage is represented by the format "XKX", e.g, 1K2 = 1200V and 1K0 = 1000V)

Input Voltage Options	C: Input Voltage 187/242VAC, 3 Phase
-	D: Input Voltage 342 / 440VAC, 3 Phase
	E:InputVoltage396/528VAC,3Phase
Remote Control Options	0A: No Option
	1A: IEEE-488.2+RS-232C (Note:SGX comes standard with RS-232C and Ethernet)
	1D: Isolated Analog Control
	2A: Combined Options 1A+1D
Panel Options	S: Standard
•	N: No Display
Process Options	AA: No option
	AB: Certificate of Calibration to ANSI / NCSL Z540-1 (includes Test Data)
Modifications	CV: 400Hz AC input @ 208 VAC ( does not carry CE, CSA or UL marks ) ( 6U only ) STD on 3U
	PF: Passive power factor correction to 0.9 (Only applicable to 40V, 60V to 800V. Included in 10V-30V, 50V and 1000V.)
RoHS	R: Add an 'R' to the model number for RoHS compliantversion
	Leave blank if RoHS version is not required
Accessories	890-453-03: Paralleling Cable (for up to 5 units, requires one cable per unit placed in parallel)
	K550212-01: 3U Rack Slides (for 5kW, 10kW and 15kW models)
	K550213-01: 6U Rack Slides (for 20kW, 25kW and 30kW models)
	5551082-01: Optional AC input cover kit - 3U unit only

© 2018 AMETEK Programmable Power All rights reserved. AMETEK Programmable Power is the trademark of AMETEK Inc., registered in the U.S. and other countries. Elgar, Sorensen, California Instruments are trademarks of AMETEK Inc., registered in the U.S.