

SURECAL

PM Series Microwave Power Calibration System



- Supports Sensors from most major manufactures up to 50 GHz
- Faster than direct compare method
- Lowest total uncertainty
- National Metrology Institute class thermistor reference standard
- Complete Automation
 by SureCAL

The PM Series calibrator simplifies the tedious and complex process of RF power sensor calibration. The goal is to realize consistent, cost effective and traceable calibrations. However, the manual approach is very demanding of even the most experienced technician.

A successful calibration involves:

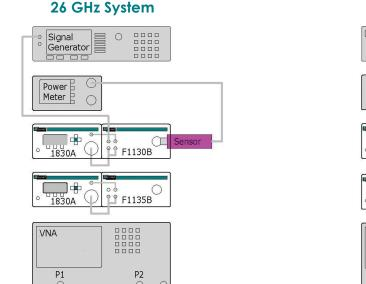
- Setting instruments
- Keeping track of standards
- Computing mismatch (Γ)
- Computing calibration factors (k)
- Computing total uncertainties
- Programming EPROM sensors
- Generating reports and labels

The PM Series automates and standardizes this process while providing compatibility with a wide variety of instruments and power sensors.

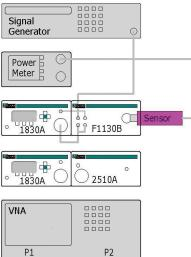
The PM Series is built upon the 1830A metrology grade RF Power Meter. This is the only RF Power Meter on the market that is compatible with all known types of thermistor sensors including TEGAM, Agilent, Weinschel, Hughes and Millitech.

A new line of compatible RF power thermistor transfer and reference standards have also been developed that provide flexibility and expandability as your RF calibration needs grow. These standards are based on the same time proven method used by NIST, PTB, NIM and other national metrology organizations around the world.









Complete System Integration PMX-100 Series

TEGAM has condensed their experience with microwave calibration into one convenient and accurate automated system that operates from 100 KHz to 18, 26.5 or 50 GHz. One turnkey package includes the VNA, signal generator, microwave power standards, workstation, software and accessories required for immediate productivity. The system is configured with instruments from different manufacturers that have been tested and verified by TEGAM to produce an accurate and repeatable calibration. Onsite installation and training are included with each complete system for a fast and trouble free start up. Due to the wide range of options, the PMX-100 system is quoted on an as requested basis.

Major System Components

	Signal Generators	Network Analyzers ⁱ	Microwave Standards
100 KHz to 18 GHz	Anritsu MG3692C Gigatronics 2520B Keysight N5173B-520	Anritsu MS4642B Keysight N5232A HP 8510C ⁱⁱ	1830A & F1130B
100 KHz to 26.5 GHz	Anritsu MG3693C Gigatronics 2526B Keysight N5173B-532	Anritsu MS4644B Keysight E5063A Keysight N5242A ^{II} HP 8510Cii	1830A & F1130B 1830A & F1135B
100 KHz to 50 GHz	Anritsu MG3695C Gigatronics 2550B Keysight E8257D-550	Anritsu MS4645B Keysight E5063A Keysight N5245A ^{II} HP 8510C ^{II}	1830A & F1130B 1830A & 2510A

i VNA calibration kit consist of Open, Short, Low Band Load, and Sliding Load.

ii Keysight PNA Series and HP8510C do not operate down to 100 kHz.



PMX Series

RF CALIBRATION AND MEASUREMENT PRODUCTS

. . .

SURECAL

PM Series Package Summary											
Part Number	Description	PMX18-001	PMX18-002	PMX26-001	PMX50-001	PMX50-002	PMX50-003	PMX50-004	PMC18-001	PMC26-001	PMC50-001
1830A	RF Power Meter	•	•	••	•	•	••	••	•	•	•
F1130B	18 GHz Transfer	•	•	•			•	•			
F1135B	26.5 GHz Transfer			•							
2510A	50 GHz Transfer				•	•	•	•			
M1130A	18 GHz Standard								•		
M1135A	26.5 GHz Standard									•	
1510A	50 GHz Standard										•
CA-7-48	Cable, F/M mounts								•	•	
CA-7-15	Cable, F/M mounts	•	•	••			•	•			
CA-10-48	Cable, large heater								•	•	
CA-11-48	Cable, small heater										
CA-11-15	Cable, small heater	•	•	••			•	•			
CA-21-48	Cable, 15XX/25XX										•
CA-21-15	Cable, 15XX/25XX				•	•	•	•			
CA-14-2M	Cable, USB A/A 2M	•	•	••	•	•	••	••			
PMX-SureCAL	Automation Software	•		•	•		•				
PMX-Training	System Training	•		•	•		•				

SureCAL calibration software delivers both automation and confidence to RF power sensor calibration.

Correctly calibrating an RF power sensor is an involved process that requires numerous complex calculations of calibration factor, mismatch correction and uncertainty. SureCAL is successfully deployed by many organizations who are ISO 17025:2005 accredited. Combined with the fastest calibration available across the greatest number of different sensors, it is the only real option for those who need automation with sensors from multiple manufacturers.

🕸 🧰 🖌 🛛 Test Profile Calibration Software Current Profile Name HP 8481A (Standard Cal - 21 points) Type Status Default Loade MODEL SURECAL nitor | STD Monitor | Data Format | Uncertainty | UUT Sensor | STD Sensor | Source / Amp | Fully automated RF power sensor calibration · VNA support for automated SII parameter measurements User customizable calibration procedures Edit View Install Window Help · Upload and download EPROM data of most Anritsu, Agilent Deres VXIIIM DAT BRX0 15 dure CP1548, TEGAM F1135 TRANSFER STANDARD (both E4400 and E9300 series), Boonton, and Giga-tronics + + R power sensors L FACTORS · Easy to understand graphical hook-up instructions Return to Test M · Flexible standards allow the operator to use the instruments in their lab · Data stored in ASCII text files for easy manipulation · Selecting calibration procedures fast and easy Dynamic Uncertainty Calculations Sure () (" 1'eye VELEZEESER), | Copyright 1996-2008 North



SURECAL

RF Power Meter for Metrology

MODEL 1830A

- Frequency Range: 110 GHz (sensor dependent)
- Meter Uncertainty: $\pm 0.05\%$ of reading, $\pm 0.5 \ \mu\text{W}$ (0.1% at 1 mW)
- \cdot Calibrate 50 MHz reference outputs (with appropriate sensor)
- Compatible with most DC substitution thermistor sensors
- Directly reads calibrated RF power
- Replaces HP432



Microwave Calibration Standard

DELS F1130B / F1135B

- Feedthrough design for calibrating microwave power sensors
- Provide lowest-uncertainty monitoring of RF power supplied to a Device Under Test
- Calibrate RF power sensors from 100 kHz to 18 GHz (F1130B) or from 10 MHz to 26.5 GHz (F1135B)
- Temperature controlled for minimal response to ambient environment
- Thermistor bolometer for lowest drift of absolute power reading
- 0.01 to 25 mW power range
- Rack mount option available

Microwave Calibration Standard

- Terminating Design
- Can be calibrated at NIST with the lowest uncertainty of any sensor type
- Transfer calibration from NIST (or other NMI) to feedthrough standards with the lowest possible uncertainty from 100 kHz to 18 GHz (M1130A) or from 10 MHz to 26.5 GHz (M1135A)
- · Lowest uncertainty of any available CW absolute power sensor
- Temperature controlled for minimal response to ambient environment
- Thermistor bolometer for lowest drift of absolute power reading
- 0.01 to 25 mW power range
- Adjustable stand available





Model M1130A (100 kHz to 18 GHz)



MODEL M1130A / M1135A

Model M1135A (10 MHz to 26.5 GHz)



MODEL 1510A

Microwave Calibration Standard

- · Feedthrough design for calibrating microwave power sensors
- Provide lowest-uncertainty monitoring of RF power supplied to a Device Under Test
- Calibrate RF power sensors from 10 MHz to 50 GHz
- Temperature controlled for minimal response to ambient
 environment
- Thermistor bolometer design
- 0.01 to 25 mW power range
- Rack mount option available



Microwave Calibration Standard

- Terminating Design
- Transfer calibration from NIST (or other NMI) to feedthrough standards with the lowest possible uncertainty from 10 MHz to 50 GHz
- Lowest uncertainty of any available CW absolute power sensor
- Temperature controlled for minimal response to ambient
 environment
- Thermistor bolometer design
- 0.01 to 25 mW power range



Uncertainty Calculation for a Power Sensor Calibration

Example calibration:	Frequency:	18 GHz
	Power:	1 mW

$$k_{DUT} = \frac{P_{DUT}}{P_{FT_{z0}}} \left(|1 - \Gamma_{FT} \Gamma_{DUT}|^2 \right)$$

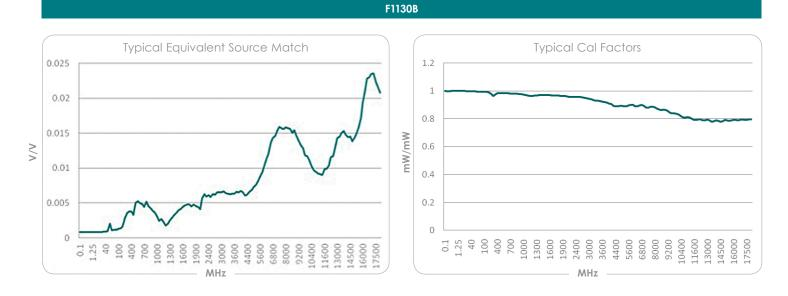
Input Component	Value of Input	Uncertainty of Input Value	Uncertainty Contribution to <i>k</i> of Input
F1130B calibration factor	.8851 mW/mW	.01 mW/mW	.01 mW/mW
F1130B Rho	.042 V/V	.03 V/V	.00114 mW/mW
F1130B Phi	-41.8 degrees	8 degrees	.00111 mW/mW
1830A Power Reading	1.0000 mW	.07% of rdg	.00059 mW/mW
DUT Rho	.111 V/V	.03 V/V	.00014 mW/mW
DUT Phi	120 degrees	4 degrees	.00055 mW/mW
DUT Power Reading	1.0050 mW	.5% of rdg	.00431 mW/mW
Repeatability	.002 mW/mW		.002 mW/mW
RSS Uncertainty			.0113 mW/mW



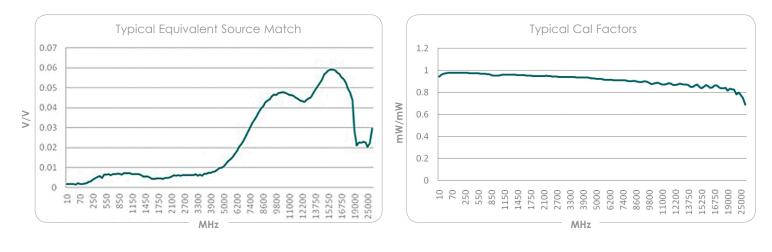
PMX Series

SURECAL

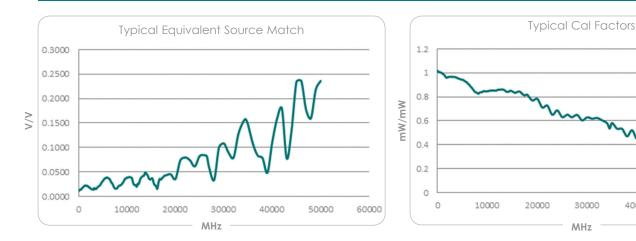
Performance Graphs



F1135B



2510A



60000

40000

50000



PMX Series

PM Series SupporteduSensors

AGILENT								
SENSOR	FREQUENCY RANGE	POWER RANGE	EEPROM Read	EEPROM Write	SureCAL Procedure	Required PM Series		
478A	10 MHz to 10 GHz	-30 dBm to 10 dBm	NA	NA	CP0198	PMX18-001		
8478B	10 MHz to 18 GHz	-30 dBm to 10 dBm	NA	NA	CP0197	PMX18-001		
8481A	10 MHz to 18 GHz	-30 dBm to 20 dBm	NA	NA	CP0196	PMX18-001		
8481B	10 MHz to 18 GHz	0 dBm to 44 dBm	NA	NA	CP0768	PMX18-001		
8481D	10 MHz to 18 GHz	-70 dBm to -20 dBm	NA	NA	CP0244	PMX18-001		
8481H	10 MHz to 18 GHz	-10 dBm to 35 dBm	NA	NA	CP0295	PMX18-001		
8482A	100 kHz to 4.2 GHz	-30 dBm to 20 dBm	NA	NA	CP0254	PMX18-001		
8482B	100 kHz to 4.2 GHz	0 dBm to 44 dBm	NA	NA	CP0795	PMX18-001		
8482H	100 kHz to 4.2 GHz	-10 dBm to 35 dBm	NA	NA	CP0765	PMX18-001		
8483A	100 kHz to 2 GHz	-30 dBm to 20 dBm	NA	NA	Derived from CP0254 with 75 Ohm adapter	PMX18-001		
8484A	10 MHz to 18 GHz	-70 dBm to -20 dBm	NA	NA	Derived from CP0244	PMX18-001		
8485A	50 MHz to 26.5 GHz	-30 dBm to 20 dBm	NA	NA	CP0212	PMX26-001		
8485D	50 MHz to 26.5 GHz	-70 dBm to -20 dBm	NA	NA	CP1117	PMX26-001		
8487A	50 MHz to 50 GHz	-30 dBm to 20 dBm	NA	NA	Derived from CP0212	PMX50-001		
8487D	50 MHz to 50 GHz	-70 dBm to -20 dBm	NA	NA	Derived from CP1117	PMX50-001		
11722A	100 kHz to 2.6 GHz	-30 dBm to 20 dBm	NA	NA	CP0520	PMX18-001		
11792A	50 MHz to 26.5 GHz	-30 dBm to 20 dBm	NA	NA	CP0526	PMX26-001		
84812A	500 MHz to 18 GHz	-34 dBm to 10 dBm	Yes	Yes	CP0844	PMX18-001		
84813A	500 MHz to 26.5 GHz	-34 dBm to 10 dBm	Yes	Yes	Derived from CP0844	PMX26-001		
84815A	20 MHz to 18 GHz	-40 dBm to 20 dBm	Yes	Yes	CP0856	PMX18-001		
E4412A	10 MHz to 18 GHz	-70 dBm to 20 dBm	Yes	Yes	CP1052	PMX18-001		
E4413A	50 MHz to 26.5 GHz	-70 dBm to 20 dBm	Yes	Yes	CP1118	PMX26-001		
E9300A	10 MHz to 18 GHz	-60 dBm to 20 dBm	Yes	Yes	CP1510	PMX18-001		
E9300H	10 MHz to 18 GHz	-50 dBm to 30 dBm	Yes	Yes	CP1512	PMX18-001		
E9301A	10 MHz to 6 GHz	-60 dBm to 20 dBm	Yes	Yes	CP1511	PMX18-001		
E9301B	10 MHz to 6 GHz	0 dBm to 44 dBm	Yes	Yes	Derived from CP0768 and CP1512	PMX18-001		
E9301H	10 MHz to 6 GHz	-50 dBm to 30 dBm	Yes	Yes	CP1513	PMX18-001		
E9304A	9 kHz to6 GHz	-60 dBm to 20 dBm	Yes	Yes	Derived from CP1511	PMX18-001 (100 kHz limited)		
E9321A	50 MHz to 6 GHz	-60 dBm to 20 dBm	Yes	Yes	Derived from CP1596	PMX18-001		
E9322A	50 MHz to 6 GHz	-60 dBm to 20 dBm	Yes	Yes	Derived from CP1596	PMX18-001		
E9323A	50 MHz to 6 GHz	-60 dBm to 20 dBm	Yes	Yes	CP1596	PMX18-001		
E9325A	50 MHz to 18 GHz	-60 dBm to 20 dBm	Yes	Yes	Derived from CP1595	PMX18-001		
E9326A	50 MHz to 18 GHz	-60 dBm to 20 dBm	Yes	Yes	Derived from CP1595	PMX18-001		
E9327A	50 MHz to 18 GHz	-60 dBm to 20 dBm	Yes	Yes	CP1595	PMX18-001		
ECP-18A	10 MHz to 18 GHz	-70 dBm to 20 dBm	Yes	Yes	CP1052	PMX18-001		
ECP-E18A	10 MHz to 18 GHz	-70 dBm to 20 dBm	Yes	Yes	CP1052	PMX18-001		
ECP-E26A K486A	50 MHz to 26.5 GHz 18 GHz to 26.5 GHz	-70 dBm to 20 dBm -30 dBm to 10 dBm	Yes NA	Yes NA	CP1118 Derived from CP0198	PMX26-001 PMX26-001		
N5532A-504	100 kHz to 4.2 GHz	-20 dBm to 30 dBm	Yes	Yes	with K band adapter CP1777	PMX18-001		
N5532A-518	10MHz to 18 GHz	-20 dBm to 30 dBm	Yes	Yes	CP1778	PMX18-001		
N5532A-526	30 MHz to 26.5 GHz	-20 dBm to 30 dBm	Yes	Yes	CP1779	PMX26-001		
N5532A-550	30 MHz to 50 GHz	-20 dBm to 30 dBm	Yes	Yes	CP1779	PMX50-001		
N8481A	10 MHz to 18 GHz	-35 dBm to 20 dBm	Yes	Yes	CP1948	PMX18-001		
N8482A	100 kHz to 6 GHz	-35 dBm to 20 dBm	Yes	Yes	CP1949	PMX18-001		
N8485A	10 MHz to 26.5 GHz	-35 dBm to 20 dBm	Yes	Yes	CP1950	PMX26-001		
N8487A	50 MHz to 50 GHz	-35 dBm to 20 dBm	Yes	Yes	CP1951	PMX50-001		
P486A	12.4 GHz to 18 GHz	-30 dBm to 10 dBm	NA	NA	Derived from CP0198 with P band adapter	PMX18-001		
Q8486A	33 GHz to 50 GHz	-30 dBm to 20 dBm	NA	NA	Derived from CP0198 with Q band adapter	PMX50-001		
R486A	26.5 GHz to 40 GHz	-30 dBm to 10 dBm	NA	NA	Derived from CP0198 with R band adapter	PMX26-001 with 1107-8		
R8486A	26.5 GHz to 40 GHz	-30 dBm to 20 dBm	NA	NA	Derived from CP0198 with R band adapter	PMX26-001 with 1107-8		
R8486D	26.5 GHz to 40 GHz	-70 dBm to -20 dBm	NA	NA	CP1117	PMX26-001 with 1107-8		
R8686A	26.5 GHz to 40 GHz	-30 dBm to 20 dBm	NA	NA	CP0212	PMX26-001 with 1107-8		
U2000A	10 MHz to 18 GHz	-60 dBm to 20 dBm	Yes	Yes	CP1986	PMX18-001		
U2001A	Modified 10 MHz to 6 GHz	-60 dBm to 25 dBm	Yes	Yes	CP1986	PMX18-001		
U2000H	10 MHz to 18 GHz	-50 dBm to 30 dBm	Yes	Yes	CP1987	PMX18-001		
U2001H	Modified 10 MHz to 6 GHz	-50 dBm to 30 dBm	Yes	Yes	CP1987	PMX18-001		
U2002A	50 MHz to 24 GHz	-60 dBm to 20 dBm	Yes	Yes	CP1988	PMX26-001		
U2002A U2002H	50 MHz to 24 GHz 50 MHz to 24 GHz	-60 dBm to 20 dBm -50 dBm to 30 dBm	Yes	Yes	CP1988 CP1989	PMX26-001 PMX26-001		



PMX Series

PM Series Supported Sensors (continued)

ANRITSU							
SENSOR	FREQUENCY RANGE	POWER RANGE	EEPROM Read	EEPROM Write	SureCAL Procedure	Required PM Series	
MA2468A	10 MHz to 6 GHz	-60 dBm to 20 dBm	Yes	Yes	Derived from CP1175	PMX18-001	
MA2468B	10 MHz to 6 GHz	-60 dBm to 20 dBm	Yes	Yes	Derived from CP1175	PMX18-001	
MA2469A	10 MHz to 14 GHz	-60 dBm to 20 dBm	Yes	Yes	CP1175	PMX18-001	
MA2472A	10 MHz to 18 GHz	-70 dBm to 20 dBm	Yes	Yes	Derived from CP1175	PMX18-001	
MA2472B	10 MHz to 18 GHz	-70 dBm to 20 dBm	Yes	Yes	Derived from CP1175	PMX18-001	
MA2472D	10 MHz to 18 GHz	-70 dBm to 20 dBm	Yes	Yes	Derived from CP1175	PMX18-001	
MA2473A	10 MHz to 32 GHz	-70 dBm to 20 dBm	Yes	Yes	Derived from CP1175	PMX50-001	
MA2473D	10 MHz to 32 GHz	-70 dBm to 20 dBm	Yes	Yes	Derived from CP1175	PMX50-001	
MA2474A	10 MHz to 40 GHz	-70 dBm to 20 dBm	Yes	Yes	Derived from CP1175	PMX50-001	
MA2474D	10 MHz to 40 GHz	-70 dBm to 20 dBm	Yes	Yes	Derived from CP1175	PMX50-001	
MA2475A	10 MHz to 50 GHz	-70 dBm to 20 dBm	Yes	Yes	Derived from CP1175	PMX50-001	
MA2475D	10 MHz to 50 GHz	-70 dBm to 20 dBm	Yes	Yes	Derived from CP1175	PMX50-001	
MA2481B	10 MHz to 6 GHz	-60 dBm to 20 dBm	Yes	Yes	Derived from CP1175	PMX18-001	
MA2481D	10 MHz to 6 GHz	-60 dBm to 20 dBm	Yes	Yes	Derived from CP1175	PMX18-001	
MA2482D	10 MHz to 18 GHz	-60 dBm to 20 dBm	Yes	Yes	Derived from CP1175	PMX18-001	
MA2490A	50 MHz to 8 GHz	-60 dBm to 20 dBm	Yes	Yes	Derived from CP1175	PMX18-001	
MA2491A	50 MHz to 18 GHz	-60 dBm to 20 dBm	Yes	Yes	Derived from CP1175	PMX18-001	
			BOONT	ON			
4200-4E	100 kHz to 18 GHz	-60 dBm to 10 dBm	NA	NA	CP0200	PMX18-001	
4200-5E	100 kHz to 18 GHz	-50 dBm to 20 dBm	NA	NA	Derived from CP0200	PMX18-001	
4200-6E	100 kHz to 18 GHz	-40 dBm to 30 dBm	NA	NA	Derived from CP0200	PMX18-001	
4200-7E	100 kHz to 18 GHz	-30 dBm to 10 dBm	NA	NA	Derived from CP0200	PMX18-001	
51075	500 kHz to 18 GHz	-70 dBm to 20 dBm	No	No	CP1990	PMX18-001	
56318	500 MHz to 18 GHz	-34 dBm to 20dBm	Yes	Yes	Derived from CP1342	PMX18-001	
56326	500 MHz to 18 GHz	-34 dBm to 20dBm	Yes	Yes	Derived from CP1343	PMX26-001	
56340	500 MHz to 18 GHz	-50 dBm to 20 dBm	Yes	Yes	Derived from CP1342	PMX18-001	
57318	50 MHz to 18 GHz	-34 dBm to 20dBm	Yes	Yes	CP1342	PMX18-001	
57340	50 MHz to 40 GHz	-40 dBm to 20 dBm	Yes	Yes	Derived from CP1343	PMX50-001	
57518	50 MHz to 18 GHz	-50 dBm to 20dBm	Yes	Yes	CP1343	PMX18-001	
		(GIGA-TRO	ONICS			
16936	500 MHz to 18 GHz	-40 dBm to 20 dBm	Yes	No	CP0812	PMX18-001	
17266	500 MHz to 26.5 GHz	-40 dBm to 20 dBm	Yes	No	CP1157	PMX26-001	
80301A	10 MHz to 18 GHz	-70 dBm to 20 dBm	Yes	Yes	CP1119	PMX18-001	
80303A	10 MHz to 26.5 GHz	-70 dBm to 20 dBm	Yes	Yes	Derived from CP1119	PMX26-001	
80304A	10 MHz to 40 GHz	-70 dBm to 20 dBm	Yes	Yes	Derived from CP1119	PMX50-001	
80310A	10 MHz to 18 GHz	-64 dBm to 26 dBm	Yes	Yes	Derived from CP1119	PMX18-001	
80313A	10 MHz to 26.5 GHz	-64 dBm to 26 dBm	Yes	Yes	Derived from CP1119	PMX26-001	
80314A	10 MHz to 40 GHz	-64 dBm to 26 dBm	Yes	Yes	Derived from CP1119	PMX40-001	
80320A	10 MHz to 18 GHz	-60 dBm to 30 dBm	Yes	Yes	Derived from CP1119	PMX18-001	
80321A	10 MHz to 18 GHz	-50 dBm to 37 dBm	Yes	Yes	Derived from CP1119	PMX18-001	
80325A	10 MHz to 18 GHz	-40 dBm to 47 dBm	Yes	Yes	Derived from CP1119	PMX18-001	
80350A	45 MHz to 18 GHz	-67 dBm to 20 dBm	Yes	Yes	Derived from CP1119	PMX18-001	
80401A	10 MHz to 18 GHz	-67 dBm to 20 dBm	Yes	Yes	Derived from CP1119	PMX18-001	
80601A	10 MHz to 18 GHz	-67 dBm to 20 dBm	Yes	Yes	Derived from CP1119	PMX18-001	
80701A	50 MHz to 18 GHz	-60 dBm to 20 dBm	Yes	Yes	Derived from CP1119	PMX18-001	
			TEGA	M			
1807A	10 MHz to 18 GHz	-20 dBm to 13 dBm	NA	NA	CP0216	PMX18-001	
13869	10 MHz to 18 GHz	-50 dBm to 10 dBm	NA	NA	CP0199	PMX18-001	
F1109	10 MHz to 18 GHz	-20 dBm to 13 dBm	NA	NA	CP1122	PMX18-001	
F1116	100 kHz to 100 MHz	-20 dBm to 13 dBm	NA	NA	CP1123	PMX18-001	
F1117A	50 MHz to 26.5 GHz	-20 dBm to 13 dBm	NA	NA	CP1124	PMX26-001	
F1119	100 kHz to 4.2 GHz	-20 dBm to 13 dBm	NA	NA	CP1125	PMX18-001	
F1125	100 kHz to 4.2 GHz	-20 dBm to 13 dBm	NA	NA	CP1539	PMX18-001	
F1120	100 kHz to 18 GHz	-20 dBm to 13 dBm	NA	NA	CP1542	PMX18-001	
F1135	10 MHz to 26.5 GHz	-20 dBm to 13 dBm	NA	NA	CP1540	PMX26-001	
M1110	10 MHz to 18 GHz	-20 dBm to 13 dBm	NA	NA	Derived from CP1122	PMX18-001	
M1130	12.4 GHz to 18 GHz	-20 dBm to 13 dBm	NA	NA	Derived from CP1542	PMX18-001	



PM Series Accessories

Attenuators

138-645-1

Coaxial fixed attenuator; 30 dB

- Frequency DC to 18 GHz
- Maximum Input Power:
 2 W (average), 100 W (peak)
- Maximum SWR: 1.2 to 8 GHz, 1.3 to 12.4 GHz, 1.5 to 18 GHz



- Connector: Type-N male to female
- Includes S-parameter test data

138-645-2

Coaxial fixed attenuator; 30 dB

- Frequency DC to 26.5 GHz
- Maximum Input Power: 2 W (average), 5 µsec pulse width; 0.05% duty cycle (peak)
- Maximum SWR: 1.1 to 8 GHz, 1.15 to 12.4 GHz, 1.25 to 26.5 GHz
- Connector: 3.5 mm male to female
- Includes S-parameter test data

2510-913-01

Coaxial fixed attenuator; 30 dB

- Frequency DC to 50 GHz
- Maximum Input Power: 2 W (average)
- Maximum SWR: 1.3 to 26.5 GHz, 1.5 from 26.5 GHz to 50 GHz
- Connector: 2.4 mm male to female
- Includes S-parameter test data

Adapters

138-645-5

Connector/Adapter

- Frequency DC to 18 GHz
- Maximum SWR: 1.065 to 4 GHz, 1.13 to 18 GHz
- Connector: Type-N male to 3.5 mm female
- Includes S-parameter test data

138-645-6

Connector/Adapter

- Frequency DC to 18 GHz
- Maximum SWR: 1.065 to 4 GHz, 1.13 to 18 GHz
- Connector: Type-N female to 3.5 mm male
- Includes S-parameter test data

2510-912-01

Connector/Adapter

- Frequency DC to 26.5 GHz
- Maximum SWR: 1.05 DC to 18 GHz, 1.08 18 GHz to 26.5 GHz
- Connector: 2.4 mm male to 3.5 mm female
- Includes S-parameter test data

2510-911-01

Connector/Adapter

- Frequency DC to 40 GHz
- Maximum SWR: 1.05 DC to 4 GHz, 1.08 4 GHz to 20 GHz, 1.12 20 GHz to 40 GHz
- Connector: 2.4 mm male to 2.92 mm female
- Includes S-parameter test data

1510-912-01

Connector/Adapter

- Frequency DC to 26.5 GHz
- Maximum SWR: 1.05 DC to 18 GHz, 1.08 18 GHz to 26.5 GHz
- Connector: 2.4 mm female to 3.5 mm male
- Includes S-parameter test data

1510-911-01

Connector/Adapter

- Frequency DC to 40 GHz
- Maximum SWR: 1.05 DC to 4 GHz, 1.08 4 GHz to 20 GHz, 1.12 20 GHz to 40 GHz
- Connector: 2.4 mm female to 2.92 mm male
- Includes S-parameter test data



9





Cables

CA-11-15 and CA-11-48 (15" or 48" length)

Heater cable (4-pin mini to 4-pin mini) For use with the following combinations:

- 1806A connected to F1130A/B and F1135A/B
- 1830A connected to F1130A/B and F1135A/B

CA-10-48 (48"length)

Heater cable (4-pin mini to 4-pin large) For use with the following combinations:

- 1806A connected to M1130A and M1135A
- 1830A connected to M1130A and M1135A

CA-7-15 and CA-7-48 (15" or 48" length)

Sensor cable for use with the following combinations:

• 1830A connected to F1130A/B, F1135A/B, M1130A or M1135A

CA-27-48

Heater cable for 1805, 1806 to F1109, F1117, M1110, M1118, M1130 and M1135

CA-21-15 and CA-21-48 (15" or 48" length)

Heater and sensor cable for use with the following combinations: • 1830A connected to 1510A and 2510A

CA-6-48 (48" length)

Sensor cable for use with the following combinations:

• 1830A connected to 478A and 8478B

CA-9-48 (48" length)

Sensor cable; un-terminated cable for customers that wish to make their own cables to interface with the 1830A

CA-20-48 (48" length) Sensor cable; lug-terminated cable for calibration of the 1830A

CA-23-12 (12" length) Low loss RF cable, 50 GHz, 2.4 mm male connectors • Insertion loss max 1.8 dB

CA-23-36 (36" length)

Low loss RF cable, 50 GHz, 2.4 mm male connectors • Insertion loss max 4.0 dB

CA-14-2M (2-meter length) USB cable, USB A to USB A; communication cable for the 1830A

1585-1000 (36" length) Test cable with SMA straight plug connectors, DC to 18 GHz • Insertion loss max 1.9 dB

1585-1008 (36" length) Low loss RF cable, 26.5 GHz, 3.5 mm male connectors • Insertion loss max 3.0 dB

1585-1009 (36" length) Low loss RF cable, 40.0 GHz, 2.92mm male connectors

Insertion loss max 3.6 dB

Torque Wrenches

1130-910-01 Torque wrench, 8mm, 5 in-lbs

1130-911-01 Torque wrench, 3/4", 12 in-lbs

1130-912-01

Torque wrench, 13/16", 14 in-lbs

2510-910-01

Torque wrench, 8mm, 8 in-lbs

Rack Mount Kits

1830-910 Single unit rack mount, 1830A, F113XB and 2510A

1830-911 Dual rack mount kit, 1830A, F113XB and 2510A

F1120-RMK

Rack mount kit, F11XX Series (before "B" suffix only)

Transport Cases

1500-910 Transport case for 1510A power standard

2500-910

Transport case for 1830A, F113X, 2510A, M1130 and M1135

8000

RF mount transport case for F1109, F1117, M1110, M1118, M1130 and M1135

1800

Transport case, 1806A

SURECAL